

Job Market and Forestry Education in NL





Dr Ir Marian Bos-Boers – KLV &

Pieter Schmidt – WU-FEM



- Introduction
- Forestry Education
- Labour market research
- Experiences and results





WU Forestry

- 1918 start WU, 2 Forestry curricula:
 - for NL and especially:
 - for the Tropics (colonies)
- 1956 2 Forestry curricula (green & grey)
- 1971 1 Forestry curriculum with 3, 1981 5 spezializations, 1983 MSc Trop. For. (English)
- 2001 1 curr. Forest and Nature Conservation, BSc MSc



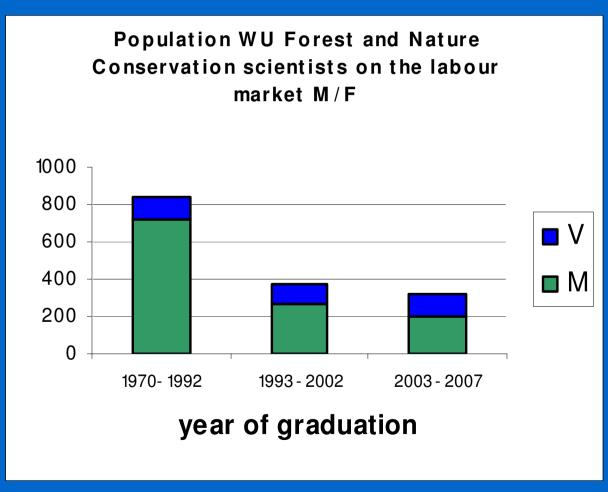
Graduates WU Forestry

1735 Ir & MSc in live (1534 since 1970)

23% Female

12% non-Dutch

KLV database 2008







Labour market Research

- History
- Why
- Parties and aims involved
- Essential information
- Methods

1973





History

- Number of students increased
- The variety of jobs increased
- More difficult to keep in touch with graduates
- Higher rate of unemployment
- In Wageningen start in 1973
- Continuing surveys on alumni
- Additional information from other research



Why

- To monitor changes in the job market
- The implications for competences
- The development of curricula
- Guarding the quality of curricula
- Guidance of students
- Information for other parties involved





Parties and aims involved

- Universities
- Decision makers
- Alumni association
- Employers
- Career advisor
- Individuals





Essential information needed

- Trends in employment
- Careers of graduates
- Opinions of graduates
- Prognosis on employment opportunities
- Competencies required by today's employers





Methods

- National data sources
 - WO-Monitoring young graduates
- Directory of all (30.000) alumni
 BSc Ir-MSc Dr-PhD
- Alumni surveys every five years
- Future oriented methods





Items in 1973 alumni survey



- Kind of jobs, level and requirements
- Sector of the labour market & trends
- Conditions of employment
- Connection between education and job
- Need of post university education
- Individual careers
- Vacancies to be expected





Problems

- How to finance
- Increasing number of graduates
- Response rates
- Organisation of the research
- Who is feeling responsible for the continuation





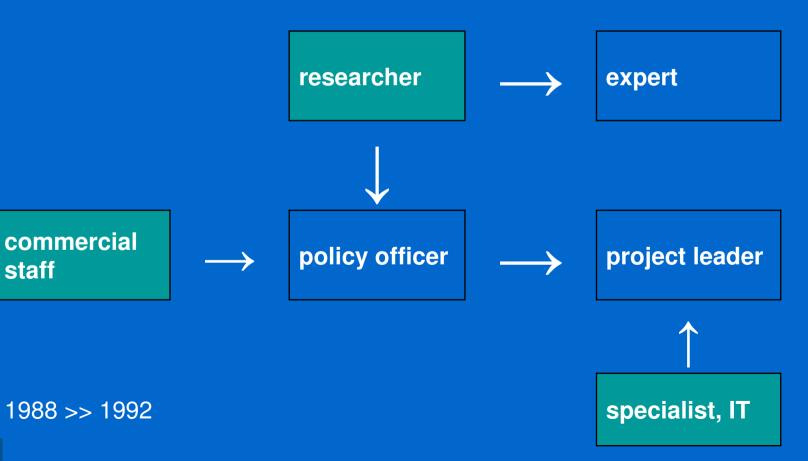


Some results Survey 2006 – First job

- 23% found the first job via WU or internship
- 48% started immediately after graduation
 - 19% within 1-3 months others searched longer
- 19% started as PhD student
- 23% has a permanent contract (in 1978 60%)
- 10% found a job outside NL (mostly in Europe)
- 42% works in a private enterprise



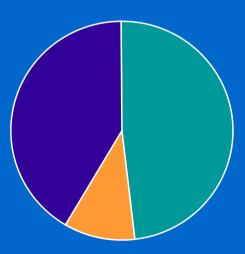
Mobility in jobs

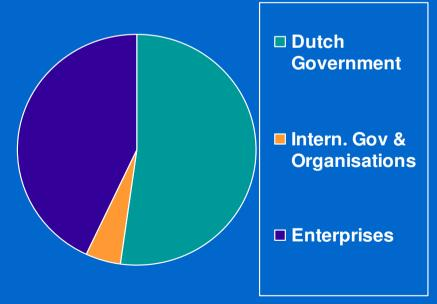




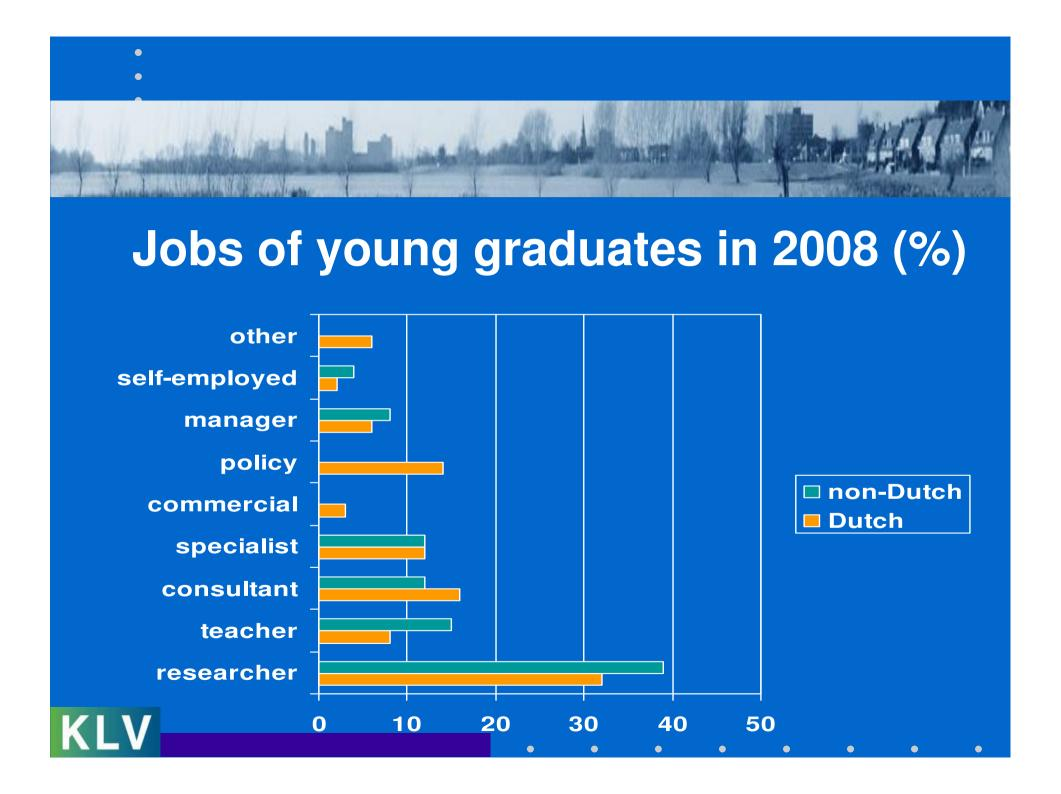
staff

Trends in the labour market KLV









Wageningen University & graduates Forest and Nature Conservation

- 1735 MSc and Ir (6% of the WU graduates) (graduates)
- 160 BSc FN in sep 2006 7% of WU BSc (students)
- 133 MSc FN in sep 2006 7% of EU MSc (student)

MFN – a promising study!

